

BARN LIGHT USA SPECIAL?

MADE IN USA

All of our products are crafted in our 50,000-square-foot, Florida-based manufacturing facility. Completing this process in the United States gives us unrestricted control over the quality of the materials used in the construction of our lighting. We utilize only solid, commercial-grade materials to create the longest lasting fixtures currently available.

HANDCRAFTED 🖍

Our shades are spun on a lathe by skilled craftsmen who manipulate flat pieces of metal — including steel, aluminum, brass, and copper — around a mold by hand into the desired shape. The prep work, application of finishes, and assembly are also hands-on tasks completed by our workforce of more than 120 people. This meticulous attention to the finer details ensures a level of durability not found in machine-made alternatives.

FINISHES

Barn Light USA is the only company crafting lights from porcelain enamel — a material known for its durable, high-gloss finish — completely in the United States. Although popular in the early 20th century, porcelain enamel disappeared from the lighting industry with the introduction of cheaper manufacturing techniques. Reviving this time-honored process, our solid-steel shades are coated in three layers of porcelain enamel glass and fired in an Italian-made oven. This material offers an additional layer of protection to our products helping us provide years of service in both interior and exterior locations. Available in 11 different colors, our shades adopt unique branded identities and elevate commercial décors. Other hand-applied finish options include powder coat, natural finishes for copper and brass shades, and a creative drippaint technique used in the creation of our Pollock Collection.

SHORT LEAD TIMES (

Unlike other companies whose lead times on custom-made orders can run six to eight weeks, our commercial orders are manufactured efficiently and shipped quickly. This is beneficial to architects, builders, designers, and other professionals who want high quality, fully customized lighting while remaining on target with deadlines and budgets.

QUICK SHIP X

The Quick Ship Collection makes some of our most popular pendants, gooseneck lights, and wall sconces available to ship within just a few days. These products are offered with fewer options but can still be customized with various shade sizes, finish colors, mounting options, and additional accessories like wire cages.

CUSTOMER SERVICE A

Our award-winning customer service team ("Best in Service" by Houzz for three years in a row!) provides quick responses to questions about our products or regarding the status of orders. Assistance is available via our toll-free phone number, through a web-based Live Chat located on our Home Page, or over email. Consider contacting our knowledgeable and dedicated sales representatives who will personally guide you through this process.



- GOODRICH® PORCELAIN GOOSENECKS 4
- BENJAMIN® PORCELAIN STEM MOUNTS 8
 - IVANHOE® PORCELAIN PENDANTS 12
 - POLLOCK PORCELAIN COLLECTION 16
- STEBER CHAIN HUNG PORCELAIN PENDANTS 18
 - WHEELER™ PORCELAIN WALL SCONCES 20
 - KAO PORCELAIN COLLECTION 22
 - PORCELAIN & COPPER DINNERWARE 26
 - BARN GOOSENECKS 28
 - CEILING LIGHTING 34
 - MODERN LIGHTING 40
 - VINTAGE INDUSTRIAL PENDANTS 42
 - SCHOOLHOUSE LIGHTING 44
 - COPPER & BRASS LIGHTING 46
 - WALL SCONCES 52
 - MACHINE AGE COLLECTION 58
 - CHANDELIERS 60
 - TABLE LAMPS 64
 - FLOOR LAMPS 66
 - POST MOUNTS 68
 - FINISHES & ACCESSORIES 70
 - TERMS & CONDITIONS 74






GOODRICH® AERO GOOSENECK




TINELLO RESTAURANT SEATTLE, WA

GOODRICH® PORCELAIN GOOSENECKS

Taking the "hands-on" approach in the construction of our gooseneck lights, the Goodrich® Collection demonstrates the timeless styles and high quality craftsmanship provided exclusively by Barn Light Electric. Reviving a once-standard process, flat pieces of commercial grade steel are meticulously handspun into RLM shade's familiar look. The shades are coated with three layers of porcelain enamel, ensuring an unparalleled durability and a high-gloss surface! This collection can provide your business's indoor and outdoor locations with splashes of color that is unique to your brand identities and imparts a charming personality into commercial décors!










BENJAMIN® PORCELAIN STEM MOUNTS

Among our most versatile options, the pendants found in the Benjamin® Collection play various roles in commercial settings. A single pendant is the ideal addition to greet guests in a business's entryway, while multiple pendants fill large, open venues with light and enrich the space's overall personality. Enclosing the wiring behind a rugged metal stem, our pendants carry a uniform aesthetic throughout entire commercial buildings — inside and out! Customizable with lively porcelain finish colors, wire cages, and guard options, these pendants reflect any brand's look!



BENJAMIN® STEM MOUNTS | PORCELAIN ENAMEL LIGHTING








IVANHOE® PORCELAIN PENDANTS


Easy-to-clean and long lasting, the porcelain enamel coating the Ivanhoe® Collection's shades withstands years of service in high traffic commercial settings. But it's the material's high-gloss surface that catches the attention of contemporary designers and business owners. Providing the bold pops of color needed to help commercial décors stand out from the competition, porcelain shines brighter and appears more vibrant than alternative finishes. Whether used to accentuate individual tables in restaurants or brighten conference tables in office spaces, cord hung pendant lighting elevates any commercial setting!



IVANHOE® PENDANTS | PORCELAIN ENAMEL LIGHTING










POLLOCK PORCELAIN COLLECTION

Borrowing Jackson Pollock's imaginative "drip" painting technique, our talented porcelain enamel artisans impart RLM shades with a truly memorable look. By combining vibrant colors with a unique pattern, these pendants become an ideal statement piece for trendy, eclectic décors and traditionally-styled spaces wanting something different. Because the finish is designed and created entirely by hand, each shade is its own distinct piece of art.





STEBER CHAIN HUNG PORCELAIN PENDANTS

This collection of handspun, vintage-inspired porcelain enamel shades plays up barn lighting's industrial heritage by sporting a rustic chain mounting. Imbued with rugged charms and industrial details, these pendants fit traditional designs and eclectic contemporary spaces. Porcelain enamel offers a vibrant surface to infuse color into commercial settings while requiring minimal upkeep. Intended for high-traffic commercial venues, Steber Pendants provide years of service and a fashionable new appearance!



WHEELER™ PORCELAIN WALL SCONCES

Designed for a business's smaller areas, Wheeler™ Wall Sconces are packed with plenty of RLM style! Built to last, these wall sconces are constructed from commercial grade steel and are finished with three layers of porcelain enamel. Withstanding installation in high-volume businesses, the porcelain coating requires relatively little upkeep when compared to other finishes. Wall sconces regularly line the walls of hallways and contribute RLM-flair to bathroom vanities. Also intended for installation in exterior locations, use wall sconces to greet customers at entryways!





KAO PORCELAIN COLLECTION

KAO FLUSH MOUNT

Vintage styles reinterpreted with a playful, modern twist, the Kao Collection is home to some of our most memorable wall sconces and flush mount lights! Made from vibrant and easy-to-clean porcelain ceramic, the Kao fixtures infuse pops of bright color into a variety of commercial spaces. The wall sconce option is commonly outfitted with Edison-style bulbs, filling boutique stores with atmospheric lighting and brightening individual booths in restaurants. Mounted snuggly against the ceiling, the schoolhouse option embraces a familiar, classy look. However, the new Kao flush mount's festive appearance provides the fashionable accent pieces needed to establish a one-of-a-kind décor!



KAO WALL SCONCE

KAO FLUSH MOUNT





RICHFIELD 2-LIGHT COPPER STEM MOUNT

CUSTOMER SPOTLIGHT

Located in downtown Titusville, Florida, in a 100-year-old building that once housed the local hardware store, Playalinda Brewing Company chose to honor the roots of the space by preserving its historical characteristics. Classic reproduction schoolhouse lighting is suspended from the decorative tin ceiling, and copper lighting provides a soft glow to complement the 40-foot-long custom copper bar. Hand-crafted from first quality materials, these fixtures provide a harmonious accent to the architectural details of this rustic space.



COPPER INDY PENDANT CUSTOM MADE FIXTURE




BOWIE COPPER WALL SCONCE



PORCELAIN ENAMEL SIGN



Named after The Space City's go-to beach, Playalinda Brewing's tasting room lends a laid back atmosphere where you can meet old friends and easily make new ones.



SCHOOLHOUSE COPPER STEM MOUNT



PORCELAIN & COPPER DINNERWARE

From intimate corner bistros to large corporate franchises, this line of dinnerware is perfect for restaurants of any size! Durable enough to withstand years of service, the enamel-coated dinnerware is crafted from high quality materials to ensure an unmatched lifespan. The copper cups and mixing bowls demonstrate the same commitment to craftsmanship. Not only practical, our assortment of dinnerware, bakeware, and serveware offers a stylish, visually appealing aesthetic. Numerous finish styles and colors let the dinnerware blend in with a restaurant's décor, imbuing a uniform sense of style!





MIXING BOWL SET



COPPER NESTING BOWLS



ROUND PLATTER



10" DIPPED BREAKFAST PLATE



7" DESSERT PLATE



24 OZ LARGE TUMBLER



8 OZ CUP



COPPER MOSCOW MULE 8 OZ CUP



PIE PLATE



CAKE STAND



12 PIECE SET FOR 4



BARN GOOSENECKS

Partnering old-world designs with vivid finish colors, our barn-style lights contribute touches of industrial charm to interior and exterior locations! With a look favored in both traditional and modern sensibilities, our gooseneck lights can be customized to reflect the needs of any specific space. A wide assortment of gooseneck arms delivers the perfect touches of light to sidewalks, entryways, and indoor areas. The numerous powder coat finishes and guard options let these gooseneck lights adopt any business's aesthetic establishing a cohesive look throughout entire commercial properties.













CHATEAU

FLUTED

WESCO UPLIGHT







THE ORIGINAL $^{\mathsf{TM}}$ VENTED

ATOMIC INDUSTRIAL GUARD

LARAMIE

BARN GOOSENECKS



DUAL ARM ANGLE SIGN LIGHT



WESCO



DUAL ARM WAREHOUSE SIGN LIGHT



SKYLARK



WESCO VENTED



STARFIRE RADIAL WAVE



BANTAM ARTESIA



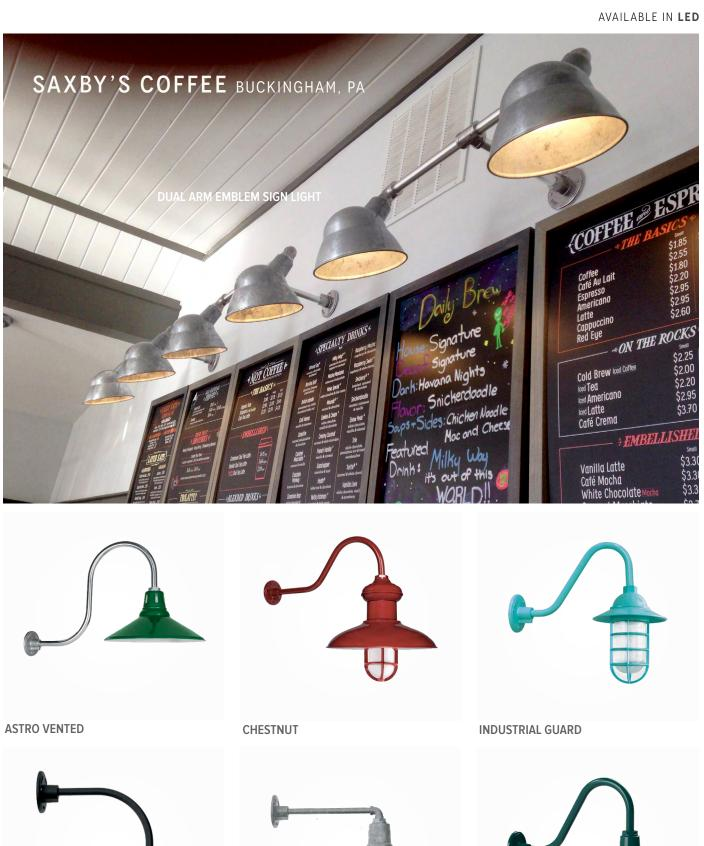
ASHLAND



DISTRICT



BONSAI







DRAKE








CEILING LIGHTING


With styles ranging from streamline and contemporary to the classic appeal of RLM shades, our vast collection of ceiling lights contain the perfect option for any commercial setting. Functional and fashionable, these pendants often set the tone for a décor's style as they brighten the space. Most options are fully customizable letting our pendants adopt any commercial look! Whether intended for renovation projects or brand-new designs, our ceiling lights give commercial settings a memorable appearance!

















BREWSTER



ATOMIC INDUSTRIAL GUARD



ATOMIC TOPLESS INDUSTRIAL GUARD



BLUE COLLAR



BULLET CAST GUARD





MODERN LIGHTING

Many contemporary commercial décors embrace the unique, minimalist charms found in industrial styles. Pairing the rugged look of exposed metal piping with a vibrantly colored shade, these fixtures embody the latest trends in modern design while still presenting a timeless aesthetic. Available with various mounting options and finish colors, these fixtures immediately elevate eclectically-styled spaces and streamline décors!



LAFAYETTE STREET SOHO STUDIO LIGHT



CANAL STREET SOHO SCONCE



HOUSTON STREET SOHO STEM MOUNT




CANAL STREET SOHO PENDANT





VINTAGE INDUSTRIAL PENDANTS

Our diverse assortment of vintage industrial lights spans the numerous styles popular around the turn of the century. When installed in modern buildings, these rugged, utilitarian fixtures impart a nostalgic touch to traditionally-decorated boutique stores, trendy restaurants, and other similar commercial spaces. Several pendants are constructed from repurposed items — like acetylene tank tops and Mason jars — to give businesses a unique flair!





SCHOOLHOUSE LIGHTING

Originating when lighting manufacturers began concealing bare bulbs behind ornate glass shades, iconic schoolhouse designs were first found in public buildings and government offices. Recreating this timeless look with milky opaque and clear shades, we've made schoolhouse lights available to commercial locations! The clear shades offer more brightness, while the opaque option casts a warm, inviting glow. Outfitted with hand-painted stripes, the schoolhouse shades fit in with any brand's identity!





COPPER & BRASS LIGHTING

In addition to the steel and aluminum shades we produce, many RLM designs can be manufactured from elegant brass and copper. Transcending particular styles and eras, these metals coordinate with numerous design schemes and color palettes. Beginning as a flat piece of copper or brass, each shade in this collection is diligently crafted by our team of dedicated metal spinners. When allowed to age naturally, the raw copper develops into a rich patina. However, polishing the copper regularly preserves its initial shimmering aesthetic. To play up the vintage appeal for both copper and brass, opt for one of the stylish finish options.



CHEROKEE UPLIGHT BRASS PENDANT



LOVELL COPPER PLUG-IN SCONCE



BENJAMIN INDUSTRIAL PENDANT



THE ORIGINAL™ COPPER LED GOOSENECK



DOWNTOWN MINIMALIST BRASS ADJUSTABLE SCONCE



ECLIPSE COPPER PENDANT

COPPER & BRASS LIGHTING



FRONTIER COPPER ANGLE SHADE



CLEAR SCHOOLHOUSE COPPER SEMI-



WESCO COPPER STEM MOUNT




THE ORIGINAL™ BRASS VENTED PENDANT



CIRCLE B SPOKE TOP COPPER PENDANT



ASTRO BRASS VENTED STEM MOUNT



DOWNTOWN MINIMALIST COPPER PENDANT



GETTY BRASS DOME PENDANT



SCHOOLHOUSE COPPER STEM MOUNT







SYDNEY INDUSTRIAL GOOSENECK

CUSTOMER SPOTLIGHT

The newest location of Woody's Bar-B-Q in Cocoa, Florida, gives off a warm and friendly atmosphere created in part with rustic guard-and-glass pendants, wall sconces, and chandeliers. American made from commercial grade materials, these rugged light fixtures feature a galvanized finish and contrasting red cast guard that can withstand the high-traffic of the restaurant. The result is a unique look that becomes an integral part of the overall design and branding of Woody's.







SYDNEY CORD HUNG PENDANT



STREAMLINE INDUSTRIAL GUARD SCONCE

WALL SCONCES

Representing the perfect union between function and style, our line of wall sconces brings touches of light to the tighter spaces of a business. Regularly used as accent lighting in restaurants' dining rooms, these space-saving sconces are also found lining boutique stores' hallways and illuminating restroom vanities. Exhibiting classic RLM styles and an industrial-edge, our sconces imbue a heightened sense of style as they brighten these settings. Easily customized with our arsenal of finish colors and accessories, these wall lights add character to indoor and outdoor locations!



WALL SCONCES



AUSTIN TRIPLE STRAIGHT ARM VANITY




ATOMIC TOPLESS INDUSTRIAL GUARD TRIPLE VANITY



ASSEMBLY 3-LIGHT CHANDELIER



ATOMIC TOPLESS DOUBLE INDUSTRIAL GUARD



DOWNTOWN MINIMALIST ADJUSTABLE



LARAMIE



ASHLAND



ANCHORAGE BULKHEAD WALL MOUNT



ATOMIC TOPLESS DOUBLE MARKET INDUSTRIAL GUARD



LOVELL PORCELAIN PLUG-IN



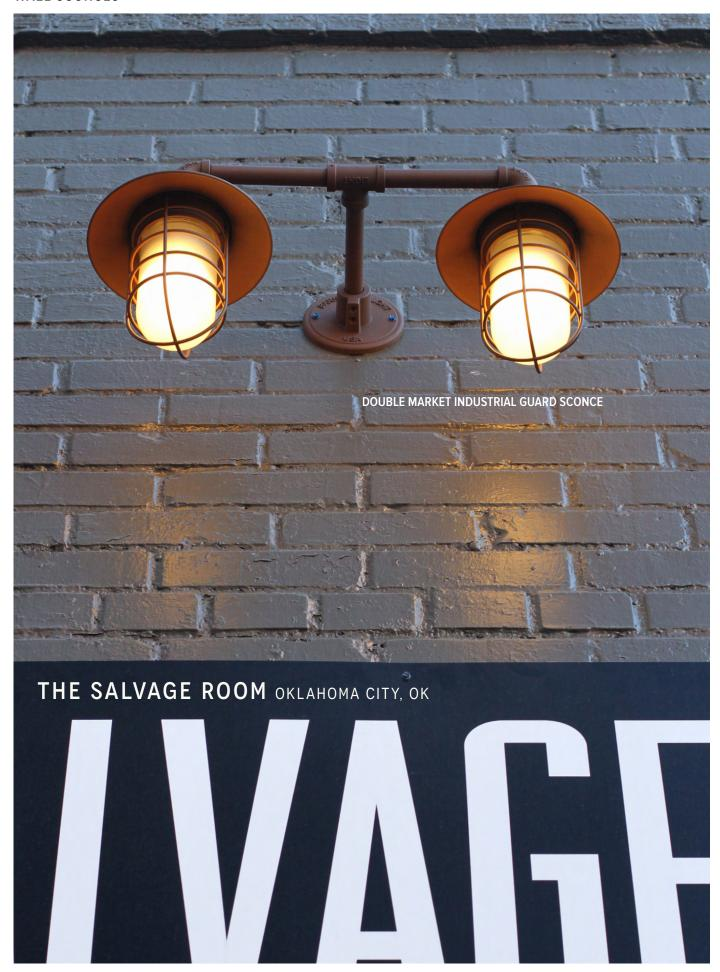








BOWIE





INDUSTRIAL STATIC TOPLESS RING



ATOMIC INDUSTRIAL GUARD



ASTRO



CHESTNUT



FRESHMAN 2-LIGHT CLEAR SCHOOLHOUSE VANITY



AUSTIN DOUBLE STRAIGHT ARM VANITY



VANITY STRIP LIGHT



UNIVERSAL GOOSENECK DOUBLE VANITY



MACHINE AGE COLLECTION

Influenced by the industrial styles developed during the Machine Age, this collection of wall and ceiling lights contains our most imaginative looks! Made to resemble exposed piping, the mountings used by these fixtures are coated with an "Aged Aluminum" finish. Furthering this rugged appeal, select lights are decorated with gauges and valves. Other options repurpose bare bulb pendants and mason jars to create entirely new designs. Ideal for contemporary spaces, our Machine Age lights give any business a truly unique identity!







WELLS CHANDELIER

EDWARD CHANDELIER

ROWLAND BALL JAR SCONCE





LANG 4-LIGHT WALL LIGHT

HUXLEY WALL MOUNT







BLAYLOCK SCONCE

VICTORIA SCONCE

VERNE PENDANT



CHANDELIERS

Commonly used to define a décor's overall aesthetic, our chandeliers command attention as they brighten commercial areas. With styles ranging from old-world industrial favorites to contemporary designs, these fixtures meet the needs of any business. A simpler two-light chandelier subtly elevates commercial décors, while larger options are guaranteed to make a statement. Constructed to last for years, chandeliers are customizable to blend into specific branded looks!



SATURN-VEGA 4-LIGHT



ELLIS ADJUSTABLE ARM BRASS



INDY INDUSTRIAL MULTI-LIGHT



CANAL STREET SOHO 4-LIGHT



VON BRAUN 4-LIGHT



CLEAR SCHOOLHOUSE COPPER 2-LIGHT




SPUTNIK 4-LIGHT



HANCOCK 3-LIGHT COPPER



INSIDER 2-LIGHT





PARABOLIC 3-LIGHT



MAVEN



ALLIANCE 3-LIGHT



FACTORY OVERHEAD 6-LIGHT



VANGUARD 8-LIGHT



PARSON ADJUSTABLE ARM



6-LIGHT PENDANT



CALICO



CANAL STREET SOHO 2-LIGHT



GUARDIAN 4-LIGHT



DOWNTOWN MINIMALIST 3-LIGHT



BALL JAR MULTI-LIGHT



TABLE LAMPS

Inspired by designs developed in the 1940s, these portable, plug-in table lamps showcase a classic barn-style design with modern enhancements. Featuring aluminum shades, inline on/off switches, and weighted table mounts, these vintage-inspired table lamps are the accessories needed to complete a fashionable commercial look. Customizable with your choice of durable powder coat finish color — plus stem and cord options — these table lamps adapt to unique branded looks! Crafted from high-quality materials, consider these lamps for office spaces, retail stores, and restaurants!





FLOOR LAMPS

Outfitted with stylish RLM shades, our line of floor lamps provides a distinct character and unique style to businesses! These portable, plug-in lamps immediately elevate office spaces and other similar locations. Entirely made-to-order, each lamp can be personalized with various finish colors, cord options, and stem lengths. Use these fashionable floor lamps to put the finishing touches on commercial décors!














FARGO

CIRCLE B

SKYLARK



POST MOUNTS

Outdoor locations are often afterthoughts when decorating a business and the fixtures used to brighten areas like parking lots and sidewalks are typically plain and utilitarian. Altering this mindset, our post mount lights offer the appealing aesthetic needed to distinguish a commercial building from any neighboring properties. Attaching timeless RLM shades to durable mountings, our post mount lights provide outdoor settings with their own unique character!













WILCOX DOUBLE









STERLING DEEP CONE DECORATIVE SINGLE





PORCELAIN ENAMEL



150-Black



250-White



350-Vintage Green



355-Jadite



455-Cherry Red



550-Yellow



650-Bronze



750-Cobalt Blue



765-Delphite Blue



850-Graphite



950-Metallic Chrome

POWDER COAT



100-Black



105-Textured Black



200-White



300-Dark Green



307-Emerald Green



370-Mint



380-Chartreuse



390-Teal



400-Barn Red



420-Orange



470-Watermelon



480-Blush Pink



490-Magenta



500-Buttery Yellow



570-Sunflower



600-Bronze



601-Chocolate



605-Rust



700-Royal Blue



705-Navy



800-Industrial Grey



805-Charcoal Granite



975-Galvanized

NATURAL FINISHES



995-Raw Copper



996-Weathered Copper



999-Oil-Rubbed Copper



997-Raw Brass



998-Weathered Brass

LIGHTING ACCESSORIES



CLR-Clear Glass



FST-Frosted Glass



RIB-Ribbed Glass



CCR-Clear Crackle Glass



HCR-Honey Crackle Glass



SMK-Smoke Crackle Glass



TGG-Heavy Duty Cast Guard



WGG-Wire Guard



CGG-Standard Cast Guard



Wire Guard



Dusk-to-Dawn Photocell

CORD OPTIONS *CSA-LISTED FOR DAMP LOCATIONS



CSR-Red Cloth

CSRW-Red & White Cloth

and the second and the second second

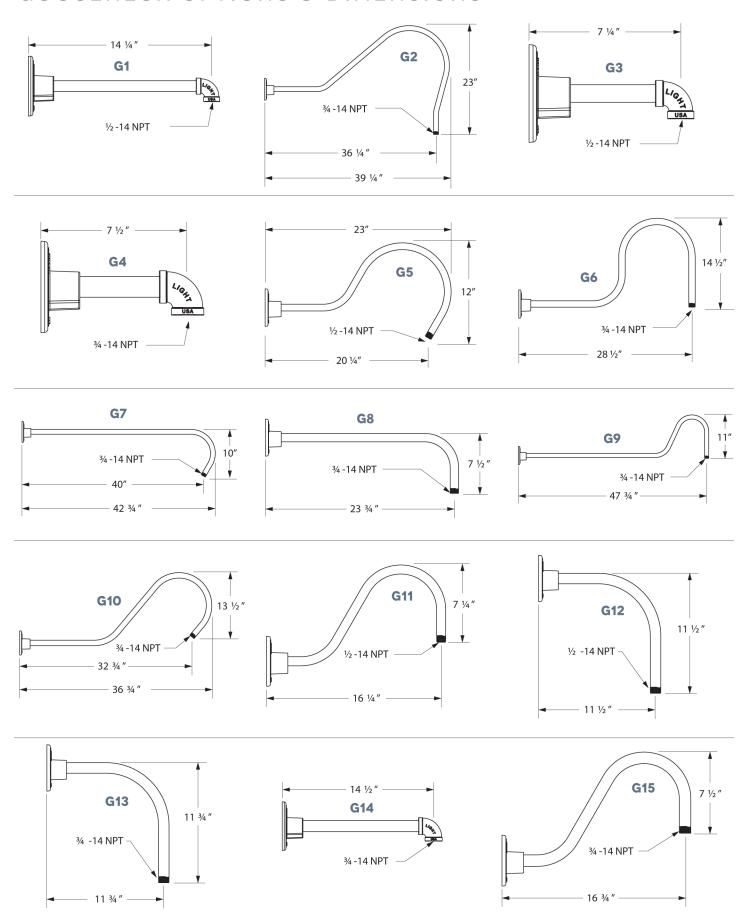
CSBP-Black & Pink Cloth

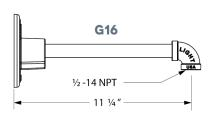
CORD OPTIONS *NON-CSA-LISTED / DRY LOCATIONS ONLY

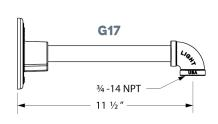


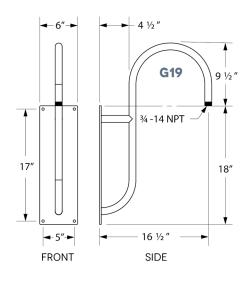
TBR-Brown Cotton Twist

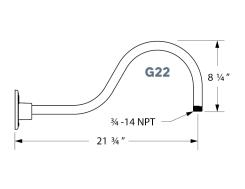
GOOSENECK OPTIONS & DIMENSIONS

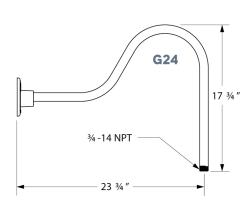


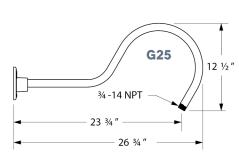


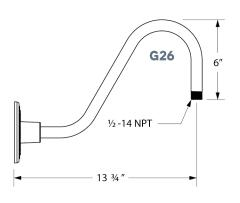


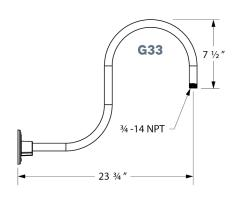


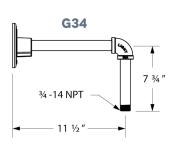


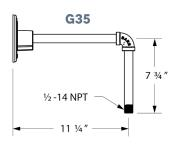


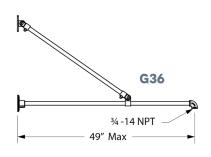


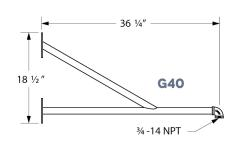












TERMS & CONDITIONS

The following sets forth the Barn Light LLC® ("BL") terms and conditions for the purchase and sale of BL products. All customers making purchase orders hereby acknowledge and agree to be bound by the terms herein. All capitalized terms and phrases found herein which are not the lead word of a sentence are defined herein or in BL's Terms and Conditions of Use located at www.barnlight.com/terms-of-use.html, which are incorporated herein by reference.

SALE CANCELLATION, REPLACEMENTS, & RETURN POLICY

Purchase orders may be cancelled by the customer only within twenty-four (24) hours of placing the purchase order.

To make a cancellation, the customer must provide notice of cancellation by telephone to 1-800-407-8784 or by e-mail to sales@barnlight.com.

If a cancellation is timely made but the product has already begun production, a 20% fee will be incurred.

RETURNS

All fixtures are NON-RETURNABLE.

The customer must inspect each shipment and notify BL in writing of any damage to products which arrive damaged in transit within 24 hours of delivery, after which BL shall not replace, repair, credit, or otherwise assume responsibility for any damaged fixture.

In the event that BL delivers a product which is different than the product selected by the customer in the purchase order, BL shall bear the cost of return shipment via common ground carrier to and from the customer. However, the customer is responsible for otherwise complying with the terms of the Sale Cancellation and Return Policy.

BL is not responsible for any damage incurred during return shipping, including approved replacements.

BL assumes no responsibility for issues, problems, or expenses, which may arise from a submitted purchase order which contains errors, and any costs associated with same are the customer's sole responsibility.

FREIGHT POLICY

All freight is Freight on Board from 320 Knox McRae Dr., Titusville, FL 32780

All orders over \$2,500.00 shall be shipped Freight Allowed within the Continental U.S. "Freight Allowed" shall mean BL pays for Shipping and deducts the cost of same from the invoiced amount.

Freight Allowance shall not include additional fees including without limitation lift gates, delivery area surcharges, address changes or corrections, and other non-standard charges, as determined at the discretion of BL. These charges are the responsibility of the customer. Any freight charges or outstanding invoice not paid will be considered delinquent.

All shipments will be sent via standard Ground service, unless other shipping is arranged for by customer, and agreed upon by BL, prior to shipment. BL cannot be held responsible for conditions beyond its control, such as severe weather or carrier service interruptions.

CREDIT TERMS

Commercial customers may apply for Credit Terms by fully completing and submitting a Credit Application once such customer has either paid for orders of \$5,000 or demonstrated to BL's satisfaction that they have the potential for \$5,000 in recurring annual purchases. The Credit Application is available by calling 1-800-407-8784 or by e-mailing sales@ barnlight.com. BL reserves in its sole discretion the right to determine whether a customer is a "Commercial" customer, whether to extend credit to such customers, and the terms of such credit, all subject to applicable laws.

Until Credit Terms have been extended and approved, payment is due at the time of order.

TAXES

Prices do not include any federal, state or local taxes, or any other taxes or charges imposed by any government authority. Customer is soley responsible for paying all applicable taxes. BL will add sales taxes to the sales price where required by applicable law and Customer will pay such taxes unless Customer provides BL with a duly executed sales tax exemption certificate. BL will not refund tax amounts collected in the event a valid sales tax certificate is not provided.

PRODUCT WARRANTIES & DISCLAIMERS

All lighting products, as shown in this Catalog and stated on www.BarnLight.com, are CSA-Certified. All products, features, specifications and content described in this Catalog and on the Website are subject to change at any time without notice to customers. The inclusion of any products or services in this Catalog or on the Website at any particular time does not warrant that the products or services will be available at any time. Product information provided by BL is not warranted to be correct. Any product measurements or specifications including but not limited to length, width, height, and weight are approximate and provided for convenience only. Product colors may display differently on different devices.

It is the customer's responsibility to be aware of and obey all applicable local, state, federal and international laws and regulations regarding the possession, use and sale of any item purchased from the Website. By placing a purchase order, the customer represents and warrants that the products ordered will be used in a lawful manner.

Wiring and installation procedures are very complicated and should be attempted by licensed professionals only. Wiring and installation of light products pose serious risk of electric shock which can lead to injury or death. Upon placing a purchase order, the customer acknowledges and agrees to seek the services of a licensed professional to wire and install any product purchased from BL. The customer further waives any claim against BL for any damage or injury which occurs in the wiring or installation of any BL product.

All lighting is warranted by the manufacturer for up to one year to be free of defects in materials and workmanship under normal use and service unless specified otherwise. This warranty will be extended for up to two years on Porcelain Enamel Shades only. We will repair or replace, at our discretion, any product covered under our warranty. No charge backs for materials or labor. Please note that not all finishes are warranted for exterior use. In extreme conditions such as salt water environments, acts of Mother Nature, etc. no other warranties are expressed or implied. Most of our lighting is CSA Listed or made with UL/CSA components; however, please refer to each product's description to confirm. Light bulbs and the Porcelain Enamel Dinnerware Collection are not included in the limited warranty.